Water Supply Loose Key Stop Valve

Product Specifications



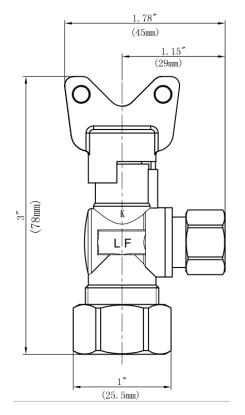
FEATURES

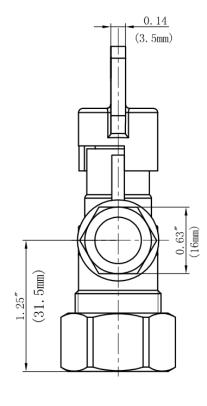
- · Easy Quarter Turn Operation
- Inlet 1/2" Nom. Comp. (5/8" O.D.)
- Outlet 3/8" O.D. Comp.
- · Loose Key for Vandal Resistance
- Temperature: 40° to 140° Fahrenheit
- Pressure: 125 PSI Maximum
- · Material: Machined One Piece Brass Body
- · Chrome Plated

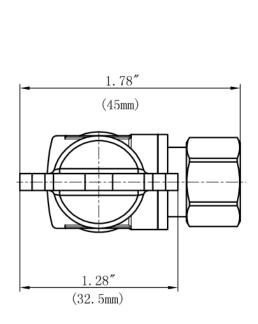


Specified model meets or exceeds the following:

- ASME A112.18.1/CSA B125.1
- IAPMO/cUPC
- NSF/ANSI 372
- NSF/ANSI 61 Sec. 9
- *≤ .25% Pb







MLQTSCR19CX

Warranty

See warranty information for more details.

All dimensions listed are nominal. MAINLINE® reserves the right to make product and material changes at any time without notice.





