## Water Supply Straight Stop Valve

**Product Specifications** 



## **FEATURES**

- Easy Quarter Turn Operation
- Inlet 3/8" FIP
- Outlet 3/8" O.D. Comp.
- Temperature: 40° to 140° Fahrenheit
- Pressure: 125 PSI Maximum
- Material: Machined One Piece Brass Body
- Chrome Plated

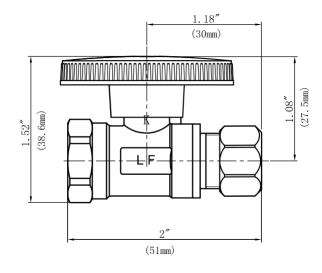
## **APPLICABLE STANDARDS/CODES**

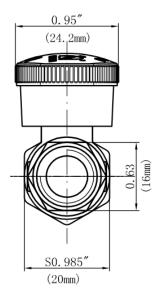
Specified model meets or exceeds the following:

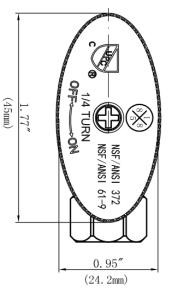
- ASME A112.18.1/CSA B125.1
- IAPMO/cUPC
- NSF/ANSI 372
- NSF/ANSI 61 Sec. 9
- \*≤ .25% Pb
- Inlet Pipe Threads Comply with ANSI B1.20.1











## Warranty

See warranty information for more details.

All dimensions listed are nominal. MAINLINE® reserves the right to make product and material changes at any time without notice.



Contact your sales representative for more information or visit our website at mainlinecollection.ca